

Modular Cooking Range Line 900XP 800mm Electric Fry Top, Smooth Brushed Chrome Plate

ITEM #	
MODEL #	
NAME #	
SIS #	
AIA#	



391400 (E9IINDAOMEA) Full module electric Fry Top with smooth brushed chrome cooking Plate, horizontal, thermostatic control, scraper and sTopper included

391399 (E9IINIAOMEA) Full module electric Fry Top with smooth brushed chrome cooking Plate, horizontal, 230V, thermostatic control, scraper and sTopper included

Short Form Specification

Item No.

Smooth cooking surface in brushed chrome. Temperature range from 120°C to 280°C. To be installed on open base installations, bridging supports or cantilever systems. Removable drawer below the cooking surface for the collection of grease and fat. Body and work top of unit entirely in stainless steel with Scotch Brite finish. Extra strength work top in heavy duty 2 mm stainless steel. Right-angled side edges to allow flush-fitting junction between units.

Main Features

- Unit to be mounted on open base cupboards, bridging supports or cantilever systems.
- Large drain hole on cooking surface permits the draining of fat into large 1 liter collector placed under the cooking surface.
- Electric elements in incoloy positioned under the cooking plate.
- Safety thermostat and thermostatic control.
- Units have separate controls for each half module of the cooking surface.
- Stainless steel high splash guards on the rear and sides of cooking surface. Splash guards can be easily removed for cleaning and are dishwashersafe.
- The special design of the control knob system guarantees against water infiltration.
- IPX5 water protection.
- Temperature range from 120° up to 280°C.
- Rough brushed chrome surface is highly resistant to scratches and facilitates cleaning operations at the end of the day.
- Scraper for smooth plate included as standard.
- Suitable for countertop installation.

Construction

- Unit is 930 mm deep to give a larger working surface area.
- All exterior panels in Stainless Steel with Scotch Brite finishing.
- AISI 304 stainless steel worktop, 2mm thick.
- Model has right-angled side edges to allow flush fitting joints between units, eliminating gaps and possible dirt traps.
- Cooking surface 15mm thick brushed chrome for optimum grilling results and ease of use.
- Cooking surface completely smooth.

Included Accessories

• 1 of Scraper for smooth plate fry tops	PNC 164255
 1 of Stopper for 900 fry top with horizontal plate 	PNC 206296

Optional Accessories	
 Scraper for smooth plate fry tops 	PNC 164255 □
 Junction sealing kit 	PNC 206086 🗖
 Support for bridge type installation, 800mm 	PNC 206137 🗖
 Support for bridge type installation, 1000mm 	PNC 206138 🗖
 Support for bridge type installation, 1200mm 	PNC 206139 🗖
 Support for bridge type installation, 1400mm 	PNC 206140 🗖

APPROVAL:





Modular Cooking Range Line 900XP 800mm Electric Fry Top, Smooth Brushed Chrome Plate

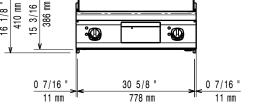
• Support for bridge type installation, 1600mm	PNC 206141			
Stopper for 900 fry top with horizontal plate	PNC 206296			
• Chimney upstand, 800mm (only for 391400)	PNC 206304			
Back handrail 800 mm	PNC 206308			
Back handrail 1200 mm	PNC 206309			
• Grease/oil kit container for 700 line frytops (half and module) and 900 line frytops (module)	PNC 206346			
• Chimney grid net, 400mm (700XP/900)	PNC 206400			
 Cloche for fry tops 	PNC 206455			
• Side handrail-right/left hand (900XP)	PNC 216044			
• Frontal handrail, 800mm	PNC 216047			
• Frontal handrail, 1200mm	PNC 216049			
• Frontal handrail, 1600mm	PNC 216050			
• Water drain for full module fry tops	PNC 216153			
 Large handrail - portioning shelf, 800mm 	PNC 216186			
 2 side covering panels for top appliances 	PNC 216278			
Recommended Detergents				
	000000			

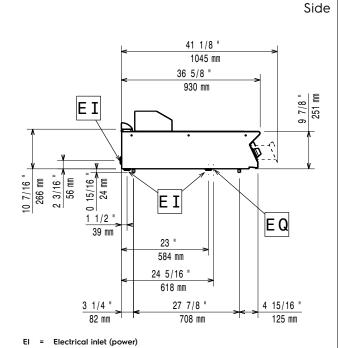
• C41 HI-TEMP RAPID DEGREASER, 1 PNC 0S2292 pack of six 1 lt. bottles (trigger incl.)





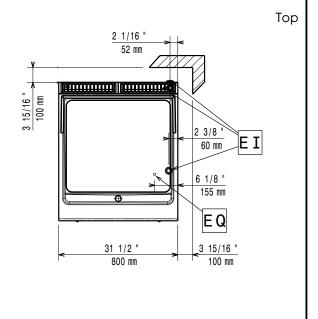
Modular Cooking Range Line 900XP 800mm Electric Fry Top, Smooth Brushed Chrome Plate





EQ

Equipotential screw



Electric

Supply voltage:

391400 (E9IINDAOMEA) 380-400 V/3 ph/50-60 Hz **391399 (E9IINIAOMEA)** 230 V/3 ph/50/60 Hz

Total Watts: 15 kW

Predisposed for:

Key Information:

Working Temperature MIN:	120 °C
Working Temperature MAX:	280 °C
External dimensions, Width:	800 mm
External dimensions, Depth:	930 mm
External dimensions, Height:	250 mm
Net weight:	105 kg
Shipping weight:	
391400 (E9IINDAOMEA)	103 kg
391399 (E9IINIAOMEA)	102 kg
Shipping height:	
391400 (E9IINDAOMEA)	580 mm
391399 (E9IINIAOMEA)	540 mm
Shipping width:	
391400 (E9IINDAOMEA)	1010 mm
391399 (E9IINIAOMEA)	1020 mm
Shipping depth:	860 mm
Shipping volume:	
391400 (E9IINDAOMEA)	0.5 m³
391399 (E9IINIAOMEA)	0.47 m ³
Cooking surface width:	730 mm
Cooking surface depth:	700 mm

If appliance is set up or next to or against temperature sensitive furniture or similar, a safety gap of approximately 150 mm should be maintained or some form of heat insulation fitted.



Modular Cooking Range Line 900XP 800mm Electric Fry Top, Smooth Brushed Chrome Plate